
THE KNIGHT PERFORMANCE ONE WITH LOWER ACCESS

ENERGY EFFICIENT HANDSOME PERFECT FOR EXISTING DRINKER REPLACEMENT OR FOR NEW INSTALLATIONS



A typical annual heating bill with Model WPO12 might be somewhat higher than with Model WPO17 — maybe \$15.00 instead of \$10.00! Model WPO12 has the same foam filled double wall construction. Also, our PATENTED ports on the sidewall of the valve cover allow heat dispersal from underneath the valve cover into the drink openings.

Checkmate! Great value and great features don't have to come in a boring, boxy profile. Model WPO12 is loaded and is also one of the better looking drinkers ever to reach the market.


Stainless steel spring loaded valve cover removes easily and is easily re-installed.



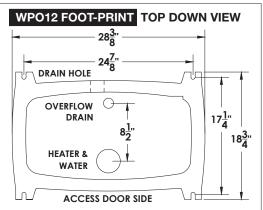
Dependable, non-siphoning Durapride valve (50 years of use)



Proven (30 years of use) 250 watt heater



Rugged notches for secure anchoring. Spring loaded pin allows easy removal of access panel. It takes a quarter turn with a straight edge screwdriver. Lower access opening is 6" x 19".



Overflow port can be used either as an internal drain or it can be used for optional continuous flow operation.

Industry's Best Warranty!

- All Poly Main Components
 5 Years Unconditional Warranty
 - And An Additional 11 Year
 Pro-Rated Warranty
 - Valve & Heater 18 Month Unconditional Warranty

Specifications

Openications										
MODEL NUMBER	APPROXIMATE CAPACITY			SIZE INCHES (CM)					HEATER	SHIPPING
	ANIMALS	GALLONS	TER LITERS	DRINK OPENING	DRINK HEIGHT	OVERALL WIDTH	OVERALL LENGTH	OVERALL HEIGHT	ELECTRIC	WEIGHT LBS (KG)
WPO12E	150 head of most any species except swine	12	45.4	9" x 15" (22.9 x 38.1)	20" (50.8)	19" (48.3)	31" (78.7)	25 1/2" (64.8)	250 watts	43 (19.5)
WPO12N	150 head of most any species except swine	12	45.4	9" x 15" (22.9 x 38.1)	20" (50.8)	19" (48.3)	31" (78.7)	25 1/2" (64.8)	none	41 (18.6)

Shippable via UPS

USA Patent Number 6,722,313 B2

